# Contempra COCG6032SKTF

60"x 32" x 20"

# **COMBINATION GOLD SERIES**

TECHNICAL SPECIFICATIONS	
Drain	End drain
Pump Location(s)	Std. = Standard / Alt LF/RF Optional
Bath Weight (empty)	165 lbs
Gallons to Operate	38-56

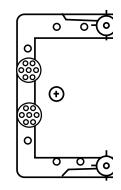
PRODUCT NUMBER: COCG6032SKTF-LH & COCG6032SKTF-RH 🚨 🗛

ELECTRICAL SPECIFICATIONS	
Motor/Pump	(2) 115v 20AMP GFCI Circuits
Inline Stainless Steel Heater	(1) 115v 20AMP GFCI Circuit

BATHERS: 1	
INSTALLATION	
	DECK (D)
	UNDER MOUNT (U)
•	ALCOVE (A)
	FREESTANDING (F)
	CLAWFOOT (L)
	PEDESTAL (P)



Contempra



## STANDARD FEATURES & ACCESSORIES for COMBINATION GOLD SERIES BATHS

30 Air & Water Massage Jets Back Massage System(s) (6 Jets) Sole Soother Jets 🛞 Accumassage Back & Neck Jets ( Ultra Flow Jets - 0-Classic Air Jets (

### **PUMPS**

1- 3.25 Hydropower 3-speed Pump 1.25 Air Power Variable Speed, Pulse & Wave heated Air Pump Quiet Pad Anti-Vibration Mounted Pump

### **HEATERS**

Stainless Steel Electric Heater Warm Back Rest Tubing Zone

#### CONTROLS

Air Switch On/Off Control(s) For Hydro Pump & Chromatherapy Lighting Electronic Variable Speed Air Massage Control Automatic Purge & Dry Cycle Control 3 Speed Massage: High, Medium or Low

# **PURITY**

HydroClean Water Purity System HydroCleanse

### **OPTIONAL FEATURES & ACCESSORIES**

(Please type in the box below)

#### STANDARD ACCESSORIES

Grab Bar(s) -2 on End Drain baths - White, Biscuit, Bone, Brushed Nickel, Polished Chrome

Chromatherapy Lighting

Deluxe Cable Drain - White, Biscuit, Bone, Brushed Nickel,

Oil Rubbed Bronze, Polished Chrome

**Deluxe Cushion Pillow** 

Integral Skirt with Magnetic Access Panel

EZ Level Base

FDA Recipe Non-Toxic Food & Beverage Grade Plumbing (primarily)

30 Point Quality Assurance Factory Test

# **REQUIREMENTS**

Pump Locations: Select 2

Electrical: three 115v 20amp GFCI Circuits

Drain and Grab Bars: Select Color / Finish

Tub should not be supported by the lip in any way. Level tub & screw or glue adjustable legs to sub floor.

**CUT OUT DIMENSIONS:** 

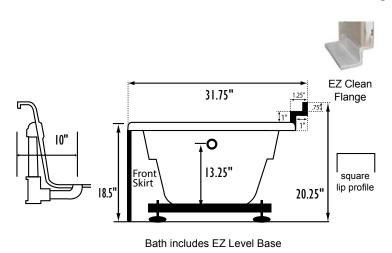
**OVALS:** A template will be provided

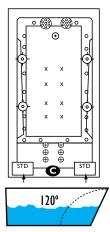
RECTANGLES: Subtract 1" to 1.5" from length & width for hole cut out size

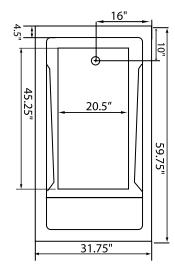
# **EZ CLEAN CAST ACRYLIC** LIMITED LIFETIME WARRANTY



- A X HTT® Leg Therapy Air Massage System includes 10 Air Jets on the floor. Optional on Combo Plat and Combo Gold Series
- **B** X 6 Jet HTT® Back Massage System: N/A on Combo Series-Standard on Plat series
- **☼** Warm Back Tubing Zone







**Backrest angle** 

Some standard & most alternate pump locations may stickout past perimeter of the bath 1"-3". NOTE: Graphics may not be to scale. Specifications and features are subject to change without notice and are ± .25". All final measurements should be taken from tub on site.

Access 18"x 18" or larger is required for each pump. Consult your contractor for installation requirements.