## 2 Person Deep Soaker AP5444 54" x 44" x 35"

PRODUCT NUMBER: DSAP5444 ... 00

AIR PLATINUM SER	IES
------------------	-----



TECHNICAL SPECIFICATIONS		
Drain	Side drain	
Pump Location(s): Select 2	Std. = Standard / Alt LF/RF Optional	
Bath Weight (empty)	185 lbs	
Gallons to Operate	70-95	
ELECTRICAL SPECIFICATIONS		
Motor/Pump	(1) 115v 20AMP GFCI Circuits	
Whisper Flo Heat Pump System	(2) 115v 20AMP GFCI Circuit	

BATHERS: 2		
IN:	STALLATION	
•	DECK (D)	
•	UNDER MOUNT (U)	
	ALCOVE (A)	
	FREESTANDING (F)	
	CLAWFOOT (L)	
	PEDESTAL (P)	



## STANDARD FEATURES & ACCESSORIES for AIR PLATINUM SERIES BATHS

**JETS** 

34 EZ Clean Air Jets

HTT Leg Therapy Air Massage Jets X HTT Back Therapy Air Massage Jets X

#### **PUMPS**

1.25 Air Power Variable Speed, Pulse & Wave heated Air Pump Quiet Pad Anti-Vibration Mounted Pump

### **HEATERS**

Stainless Steel Heater Warm Back Rest Tubing Zone

#### CONTROLS

Air Switch On/Off Control(s) for Chromatherapy Variable Speed Air Massage Control Automatic Purge & Dry Cycle Control

## **PURITY**

HydroCleanse

## STANDARD ACCESSORIES

Grab Bar(s) - 1-on Side Drain Baths - White, Biscuit, Bone. Brushed Nickel, Polished Chrome

Chromatherapy Lighting

Deluxe Cable Drain - White, Biscuit, Bone, Brushed Nickel, Oil Rubbed Bronze. Polished Chrome.

Deluxe Cushion Pillow

EZ Level Base

FDA Recipe Non-Toxic Food & Beverage Grade

Plumbing (primarily)

30 Point Quality Assurance Factory Test

### REQUIREMENTS

Pump Locations: Select 2

Electrical: Three 115v 20AMP GFCI Circuits Drain and Grab Bars: Select Color / Finish

Tub should not be supported by the lip in any way.

Level tub & screw or glue EZ Level adjustable legs to sub floor. **CUT OUT DIMENSIONS:** 

**OVALS:** A template will be provided

RECTANGLES: Subtract 1" to 1.5" from length & width for hole

cut out size

EZ CLEAN CAST ACRYLIC LIMITED LIFETIME WARRANTY ( U) us ANSI

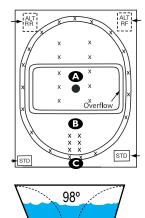


# **OPTIONAL FEATURES & ACCESSORIES**

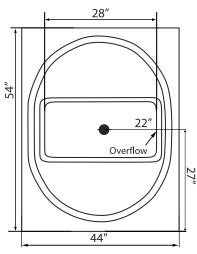
(Please type in the box below)

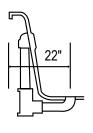
- A X HTT® Leg Therapy Air Massage System includes 10 Air Jets on the floor. Optional on Combo Plat and Combo Gold Series
- **B** X 6 Jet HTT® Back Massage System: N/A on Combo Series-Standard on Plat series

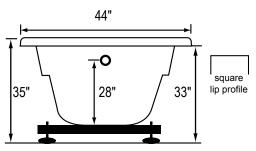




**Backrest angle** 







Bath includes EZ Level Base

INSTALLATION WILL NOT REQUIRE MORTAR BEDDING

Some standard & most alternate pump locations may stickout past perimeter of the bath 1"-3". NOTE: Graphics may not be to scale. Specifications and features are subject to change without notice and are ± .25". All final measurements should be taken from tub on site. Access 18"x 18" or larger is required for each pump. Consult your contractor for installation requirements.