Eclipse ECAS7242 72" x 42" x 23"

PRODUCT NUMBER: ECAS7242 . 0

AIR SILVER SERIES

Jet &

Control placement

may vary

TECHNICAL SPECIFICATIONS			BATHERS: 1	
Drain	End drain		INS	STALLATIO
Pump Location(s): Select 1	Std. = Standard / Alt LF/RF Optional	Ī	•	DECK (D)
Bath Weight (empty)	150 lbs	Ī		UNDER MC
Gallons to Operate	60-75	Ī		ALCOVE (A
ELECTRICAL SPECIFICATIONS				FREESTAN
Motor/Pump	(1) 115v 20AMP GFCI Circuits			CLAWF00
				DEDESTAL

BATHERS: 1				
INSTALLATION				
•	DECK (D)			
	UNDER MOUNT (U)			
	ALCOVE (A)			
	FREESTANDING (F)			
	CLAWFOOT (L)			
	PEDESTAL (P)			



STANDARD FEATURES & ACCESSORIES for AIR SILVER SERIES BATHS _

12 Classic Air Jets Sidewall O

PUMPS

1.0 Air Power 3-Speed Warm Air Pump Quiet Pad Anti-Vibration Mounted Pump

CONTROLS

Air Switch On/Off Control(s) Automatic Purge & Dry Cycle Control

PURITY

HydroCleanse

STANDARD ACCESSORIES

EZ Level Adjustable Legs FDA Recipe Non-Toxic Food & Beverage Grade Plumbing (primarily) 30 Point Quality Assurance Factory Test

REQUIREMENTS

Pump Locations: Select 1

Electrical: one 115v 20AMP GFCI Circuit

Tub should not be supported by the lip in any way. Level tub & screw or glue EZ Level adjustable legs to sub floor.

CUT OUT DIMENSIONS:

OVALS: A template will be provided

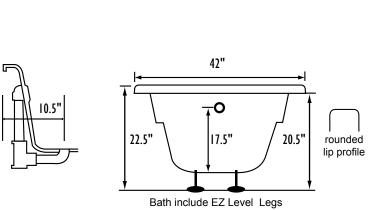
RECTANGLES: Subtract 1" to 1.5" from length & width for hole cut out size

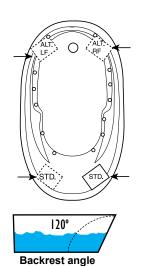
EZ CLEAN CAST ACRYLIC LIMITED LIFETIME WARRANTY

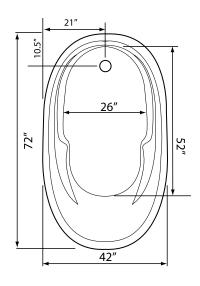


OPTIONAL FEATURES & ACCESSORIES

(Please type in the box below)







INSTALLATION WILL NOT REQUIRE MORTAR BEDDING

Some standard & most alternate pump locations may stickout past perimeter of the bath 1"-3". NOTE: Graphics may not be to scale. Specifications and features are subject to change without notice and are ± .25". All final measurements should be taken from tub on site. Access 18"x 18" or larger is required for each pump. Consult your contractor for installation requirements.