# Serenity SEHS6036 60" x 36" x 22"

PRODUCT NUMBER: SEHS6036 . 0

# **HYDRO SILVER SERIES**

TECHNICAL SPECIFICATIONS		
Drain	End drain	
Pump Location(s): Select 1	Std. = Standard / Alt LF/RF Optional	
Bath Weight (empty)	135 lbs	
Gallons to Operate	42-60	

ELECTRICAL SPECIFICATIONS	
Motor/Pump	(1) 115v 20AMP GFCI Circuits
Inline Stainless Steel Heater	(Opt) 115v 20AMP GFCI Circuit

BATHERS: 1	
INSTALLATION	
•	DECK (D)
	UNDER MOUNT (U)
•	ALCOVE (A)
	FREESTANDING (F)
	CLAWFOOT (L)
	PEDESTAL (P)



# STANDARD FEATURES & ACCESSORIES for HYDRO SILVER SERIES BATHS

#### **JETS**

9 Water Jets Tri-Zone Back Systems 3 Jets Ultra Flow Jets - - -Micro Flow Jets (•)

#### **PUMPS**

2.25 Hydropower 1-speed Pump Quiet Pad Anti-Vibration Mounted Pump

### **CONTROLS**

Air Switch On/Off Control(s)

#### **PURITY**

HydroClean Water Purity System HydroCleanse

### STANDARD ACCESSORIES

FDA Recipe Non-Toxic Food & Beverage Grade Plumbing (primarily) 30 Point Quality Assurance Factory Test EZ Level Adjustable Legs

# REQUIREMENTS

Pump Locations: Select 1

Electrical: one 115v 20AMP GFCI Circuits

Tub should not be supported by the lip in any way. Level tub & screw or glue EZ Level adjustable legs to sub floor. **CUT OUT DIMENSIONS:** 

**OVALS:** A template will be provided

**RECTANGLES:** Subtract 1" to 1.5" from length & width for hole

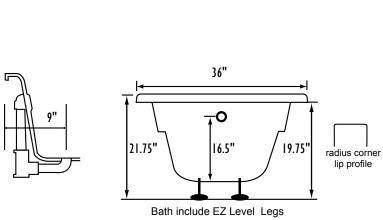
cut out size

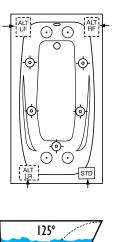
**EZ CLEAN CAST ACRYLIC** LIMITED LIFETIME WARRANTY



## **OPTIONAL FEATURES & ACCESSORIES**

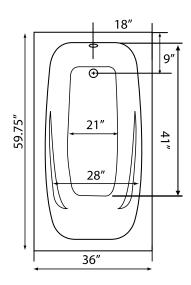
(Please type in the box below)





**Backrest angle** 





INSTALLATION WILL NOT REQUIRE MORTAR BEDDING

Some standard & most alternate pump locations may stickout past perimeter of the bath 1"-3". NOTE: Graphics may not be to scale. Specifications and features are subject to change without notice and are ± .25". All final measurements should be taken from tub on site.

Access 18"x 18" or larger is required for each pump. Consult your contractor for installation requirements.