Serenity SECP6636 66" x 36" x 22"

PRODUCT NUMBER: SECP6636 . O

COMBINATION PLATINUM SERIES

TECHNICAL SPECIFICATION	S	
Drain	End drain	
Pump Location(s): Select 3	Std. = Standard / Alt LF/RF Optional	
Bath Weight (empty)	145 lbs	
Gallons to Operate	48-66	
ELECTRICAL SPECIFICATIONS		
Motor/Pump	(3) 115v 20AMP GFCI Circuits	
Inline Stainless Steel Heater	(1) 115v 20AMP GFCI Circuit	

BATHERS: 1	
IN:	STALLATION
•	DECK (D)
	UNDER MOUNT (U)
•	ALCOVE (A)
	FREESTANDING (F)
	CLAWFOOT (L)
	PEDESTAL (P)

Jet & Control placement may vary

STANDARD FEATURES & ACCESSORIES for COMBINATION PLATINUM SERIES BATHS

33 Air & Water Massage Jets Back Massage System(s) (7 Jets) Neck Massage Pillow (2 Jets) (⊕⊕) Sole Soother Jet(s) Accumassage Back & Neck Jets ⊕ Ultra Flow Jets - 6-Classic Air Jets (EZ Clean Air Jets (optional) X

PUMPS

Two 2.25 Hydropower 3-speed Pumps (End Drain Tubs) 1.25 Air Power Variable Speed, Pulse & Wave heated Air Pump Quiet Pad Anti-Vibration Mounted Pump

HFATFRS

Stainless Steel Heater Warm Back Rest Tubing Zone

CONTROLS

Air Switch On/Off for Chromatherapy Lighting Electronic Variable Speed Air Massage Control with Automatic Purge & Dry Cycle Control Air Pump 3 Speed Massage: High, Medium or Low **PURITY**

HydroClean Water Purity System HydroCleanse

OPTIONAL FEATURES & ACCESSORIES

(Please type in the box below)

STANDARD ACCESSORIES

Grab Bar(s) - 2 on End Drain baths - White, Biscuit, Bone, Brushed Nickel, Polished Chrome

Chromatherapy Lighting

Deluxe Cable Drain - White, Biscuit, Bone, Brushed Nickel,

Oil Rubbed Bronze, Polished Chrome

Deluxe Cushion Pillow on 2 person baths

Neck Massage Pillow

EZ Level Base

FDA Recipe Non-Toxic Food & Beverage Grade Plumbing (primarily) 30 Point Quality Assurance Factory Test

REQUIREMENTS

Pump Locations: Select 3

Electrical: Four 115v 20AMP GFCI Circuits Cable Drain and Grab Bars: Select Color / Finish

Tub should not be supported by the lip in any way. Level tub & screw or glue EZ Level adjustable legs to sub floor.

CUT OUT DIMENSIONS:

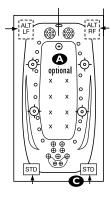
OVALS: A template will be provided

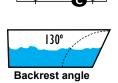
RECTANGLES: Subtract 1" to 1.5" from length & width for hole cut out size

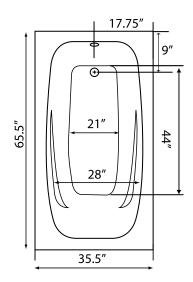
EZ CLEAN CAST ACRYLIC LIMITED LIFETIME WARRANTY

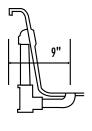


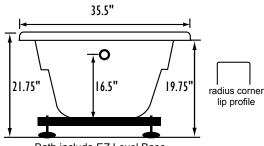
- A X HTT® Leg Therapy Air Massage System includes 10 Air Jets on the floor. Optional on Combo Plat and Combo Gold Series
- **B** X 6 Jet HTT® Back Massage System: N/A on Combo Series-Standard on Plat series











Bath include EZ Level Base

INSTALLATION WILL NOT REQUIRE MORTAR BEDDING

Some standard & most alternate pump locations may stickout past perimeter of the bath 1"-3". NOTE: Graphics may not be to scale. Specifications and features are subject to change without notice and are ± .25". All final measurements should be taken from tub on site.

Access 18"x 18" or larger is required for each pump. Consult your contractor for installation requirements.

lip profile