Serenity SERS6036 60" x 36" x 22"

TECHNICAL SPECIFICATIONS

ELECTRICAL SPECIFICATIONS

Pump Location(s): Select 1

Bath Weight (empty)

Gallons to Operate

Motor/Pump

PRODUCT NUMBER: SERS6036 . D A

Std. = Standard / Alt LF/RF Optional

(1) 115v 20AMP GFCI Circuits

End drain

135 lbs

42-60

ReVive Silver Oxygen Soak Series



BATHERS: 1	
INSTALLATION	
•	DECK (D)
	UNDER MOUNT (U)
•	ALCOVE (A)
	FREESTANDING (F)
	CLAWFOOT (L)
	PEDESTAL (P)



STANDARD FEATURES & ACCESSORIES

PUMPS

Drain

Oxygen Pressure Pump Quiet Pad Anti-Vibration Mounted Pump

CONTROLS

Air Switch On/Off Control(s) for Hydro Pump

PURITY

HydroCleanse

STANDARD ACCESSORIES

EZ Clean Cast Acrylic FDA Recipe Non-Toxic Food & Beverage Grade Plumbing (primarily) 30 Point Quality Assurance Factory Test EZ Level Adjustable Legs

OPTIONAL FEATURES AND ACCESSORIES

Hair and Facial Wand

REQUIREMENTS

Pump Locations: Select 1

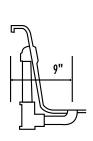
Electrical: one 115v 20AMP GFCI Circuits

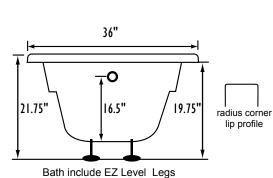
Tub should not be supported by the lip in any way. Level tub & screw or glue EZ Level adjustable legs to sub floor. **CUT OUT DIMENSIONS:**

OVALS: A template will be provided **RECTANGLES:** Subtract 1" to 1.5" from length & width for hole cut out size

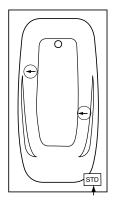
EZ CLEAN CAST ACRYLIC LIMITED LIFETIME WARRANTY

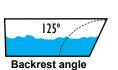


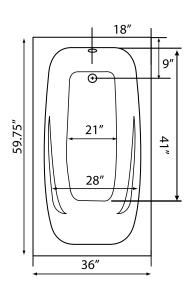




INSTALLATION WILL NOT REQUIRE MORTAR BEDDING







Some standard & most alternate pump locations may stickout past perimeter of the bath 1"-3". NOTE: Graphics may not be to scale. Specifications and features are subject to change without notice and are ± .25". All final measurements should be taken from tub on site.

Access 18"x 18" or larger is required for each pump. Consult your contractor for installation requirements.