x 23" AIR GOLD SERIES

PRODUCT NUMBER: ZEAG6032 🚨 D 🛈 🗛

A	ATHERS: 1				
S	C				
Ī	DECK (D)	pla m			

UNDER MOUNT (U)

FREESTANDING (F)

ALCOVE (A)

CLAWFOOT (L)
PEDESTAL (P)

Jet &		
Control		
placement		
may vary		

TEXTURED FLOOR



TECHNICAL SPECIFICATIONS			
Drain	End drain		
Pump Location(s): Select 1	Std. = Standard / Alt LF/RF Optional		
Bath Weight (empty)	150 lbs		
Gallons to Operate	39-57		
ELECTRICAL SPECIFICATIONS			
Motor/Pump	(1) 115v 20AMP GFCI Circuits		

STANDARD FEATURES & ACCESSORIES for AIR GOLD SERIES BATHS _____

JETS

18 EZ Clean™ Air Jets on Sidewall X

PUMPS

1.25 Air Power Variable Speed, Pulse & Wave heated Air Pump Quiet Pad Anti-Vibration Mounted Pump

HEATERS

Warm Back Rest Tubing Zone

CONTROLS

Air Switch On/Off Control(s) for mood lighting Variable Speed Air Massage Control Automatic Purge & Dry Cycle Control

PURITY

HydroCleanse

STANDARD ACCESSORIES

Mood Light

Lift & Turn Drain - White, Biscuit, Bone, Brushed Nickel, Oil Rubbed Bronze, Polished Chrome

Deluxe Cushion Pillow

EZ Level Adjustable Legs

FDA Recipe Non-Toxic Food & Beverage Grade Plumbing (primarily) 30 Point Quality Assurance Factory Test

REQUIREMENTS

Pump Locations: Select 1

Electrical: one 115v 20AMP GFCI Circuits

Drain: Select Color / Finish

Tub should not be supported by the lip in any way. Level tub & screw or glue EZ Level adjustable legs to sub floor. CUT OUT DIMENSIONS:

OVALS: A template will be provided

RECTANGLES: Subtract 1" to 1.5" from length & width for hole cut out size

cut out size

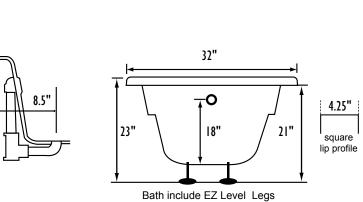
EZ CLEAN CAST ACRYLIC
LIMITED LIFETIME WARRANTY
TEXTURED FLOOR

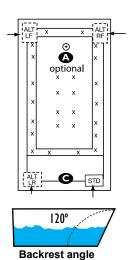


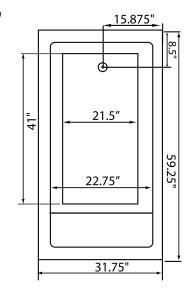
OPTIONAL FEATURES & ACCESSORIES (Please type in the box below)

- X HTT® Leg Therapy Air Massage System includes 10 Air Jets on the floor. Optional on Combo Plat and Combo Gold Series
- X 6 Jet HTT® Back Massage System: N/A on Combo Series-Standard on Plat series

❸ S Warm Back Tubing Zone







INSTALLATION WILL NOT REQUIRE MORTAR BEDDING

Some standard & most alternate pump locations may stickout past perimeter of the bath 1"-3". NOTE: Graphics may not be to scale.

Specifications and features are subject to change without notice and are ± .25". All final measurements should be taken from tub on site.

Access 18"x 18" or larger is required for each pump. Consult your contractor for installation requirements.