Zen ZECP6036 60" x 36" x 23"

PRODUCT NUMBER: ZECP6036 ... D O A

COMBINATION PLATINUM SERIES



TECHNICAL SPECIFICATIONS	
Drain	End drain
Pump Location(s): Select 3	Std. = Standard / Alt LF/RF Optional
Bath Weight (empty)	155 lbs
Gallons to Operate	42-60
ELECTRICAL SPECIFICATIONS	
Motor/Pump	(3) 115v 20AMP GFCI Circuits

BATHERS: 1	
INSTALLATION	
•	DECK (D)
•	UNDER MOUNT (U)
•	ALCOVE (A)
	FREESTANDING (F)
	CLAWFOOT (L)
	PEDESTAL (P)



STANDARD FEATURES & ACCESSORIES for COMBINATION PLATINUM SERIES BATHS

(1) 115v 20AMP GFCI Circuit

33 Air & Water Massage Jets Back Massage System(s) (7 Jets) Neck Massage Pillow (2 Jets) (+ + Sole Soother Jet(s) Accumassage Back & Neck Jets ⊕ Ultra Flow Jets - 6-Classic Air Jets (EZ Clean Air Jets (optional) X

Inline Stainless Steel Heater

PUMPS

Two 2.25 Hydropower 3-speed Pumps (End Drain Tubs) 1.25 Air Power Variable Speed, Pulse & Wave heated Air Pump Quiet Pad Anti-Vibration Mounted Pump

HEATERS

Stainless Steel Heater Warm Back Rest Tubing Zone

CONTROLS

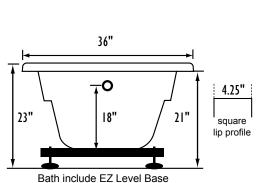
Air Switch On/Off for Chromatherapy Lighting Air Switch On/Off with digital Temperature Readout Hydro Pumps Electronic Variable Speed Air Massage Control with Automatic Purge & Dry Cycle Control Air Pump 3 Speed Massage: High, Medium or Low

PURITY

8.5

HydroClean Water Purity System HydroCleanse

OPTIONAL FEATURES & ACCESSORIES (Please type in the box below)



INSTALLATION WILL NOT REQUIRE MORTAR BEDDING

STANDARD ACCESSORIES

Grab Bar(s) - 2 on End Drain baths - White, Biscuit, Bone, Brushed Nickel, Polished Chrome

Chromatherapy Lighting

Deluxe Cable Drain - White, Biscuit, Bone, Brushed Nickel,

Oil Rubbed Bronze, Polished Chrome

Deluxe Cushion Pillow on 2 person baths

Neck Massage Pillow

EZ Level Base

FDA Recipe Non-Toxic Food & Beverage Grade Plumbing (primarily) 30 Point Quality Assurance Factory Test

REQUIREMENTS

Pump Location(s): Select 3

Electrical: Four 115v 20AMP GFCI Circuits

Cable Drain and Grab Bars: Select Color / Finish

Tub should not be supported by the lip in any way.

Level tub & screw or glue EZ Level adjustable legs to sub floor.

CUT OUT DIMENSIONS:

OVALS: A template will be provided

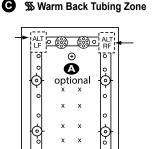
RECTANGLES: Subtract 1" to 1.5" from length & width for hole

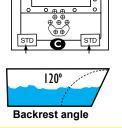
cut out size

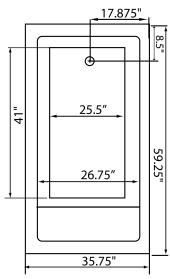
EZ CLEAN CAST ACRYLIC LIMITED LIFETIME WARRANTY (UL) us ANSI **TEXTURED FLOOR**



- A X HTT® Leg Therapy Air Massage System includes 10 Air Jets on the floor. Optional on Combo Plat and Combo Gold Series
- **B** X 6 Jet HTT® Back Massage System: N/A on Combo Series-Standard on Plat series







Some standard & most alternate pump locations may stickout past perimeter of the bath 1"-3". NOTE: Graphics may not be to scale. Specifications and features are subject to change without notice and are ± .25". All final measurements should be taken from tub on site.

Access 18"x 18" or larger is required for each pump. Consult your contractor for installation requirements.