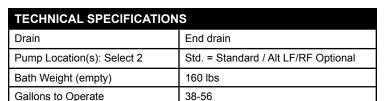
# Zen ZECG6632SKTF

66" x 32" x 23"

# **COMBINATION GOLD SERIES**

Julya Massage
Your Health ... Our Passion



PRODUCT NUMBER: ZECG6632SKTF-LH & ZECG6632SKTF-RH

ELECTRICAL SPECIFICATIONS	
Motor/Pump	(2) 115v 20AMP GFCI Circuits
Inline Stainless Steel Heater	(1) 115v 20AMP GFCI Circuit

BATHERS: 1	
INSTALLATION	
	DECK (D)
	UNDER MOUNT (U)
•	ALCOVE (A)
	FREESTANDING (F)
	CLAWFOOT (L)
	PEDESTAL (P)





# STANDARD FEATURES & ACCESSORIES for COMBINATION GOLD SERIES BATHS

#### **JETS**

30 Air & Water Massage Jets
Back Massage System(s) (6 Jets)
Sole Soother Jets 

Accumassage Back & Neck Jets 

Ultra Flow Jets 
O-

# **PUMPS**

Classic Air Jets (

1- 3.25 Hydropower 3-speed Pump 1.25 Air Power Variable Speed, Pulse & Wave heated Air Pump Quiet Pad Anti-Vibration Mounted Pump

# **HEATERS**

Stainless Steel Electric Heater Warm Back Rest Tubing Zone

#### **CONTROLS**

Air Switch On/Off Control(s) For Hydro Pump & Chromatherapy Lighting Electronic Variable Speed Air Massage Control Automatic Purge & Dry Cycle Control 3 Speed Massage: High, Medium or Low

## **PURITY**

HydroClean Water Purity System HydroCleanse

# **OPTIONAL FEATURES & ACCESSORIES**

(Please type in the box below)

## STANDARD ACCESSORIES

Grab Bar(s) -2 on End Drain baths - White, Biscuit, Bone, Brushed Nickel, Polished Chrome

Chromatherapy Lighting

Deluxe Cable Drain - White, Biscuit, Bone, Brushed Nickel,

Oil Rubbed Bronze, Polished Chrome

Deluxe Cushion Pillow

Integral Tile Flange

EZ Level Base

FDA Recipe Non-Toxic Food & Beverage Grade Plumbing (primarily)

Integral Skirt with Magnetic Access Panel

30 Point Quality Assurance Factory Test

### REQUIREMENTS

Pump Locations: Select 2

Electrical: three 115v 20amp GFCI Circuits

Drain and Grab Bars: Select Color / Finish

Tub should not be supported by the lip in any way. Level tub & screw or glue adjustable legs to sub floor.

**CUT OUT DIMENSIONS:** 

OVALS: A template will be provided

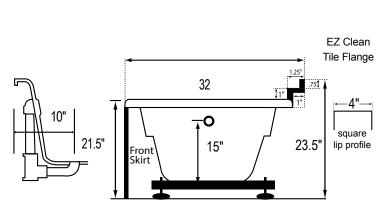
**RECTANGLES:** Subtract 1" to 1.5" from length & width for hole cut

out size

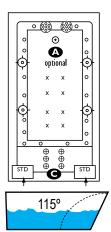
# EZ CLEAN CAST ACRYLIC LIMITED LIFETIME WARRANTY



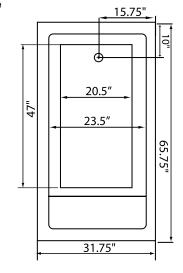
- X HTT® Leg Therapy Air Massage System includes 10 Air Jets on the floor. Optional on Combo Plat and Combo Gold Series
- X 6 Jet HTT® Back Massage System: N/A on Combo Series-Standard on Plat series



Bath includes EZ Level Base
INSTALLATION WILL NOT REQUIRE MORTAR BEDDING



Backrest angle



Some standard & most alternate pump locations may stickout past perimeter of the bath 1"-3". NOTE: Graphics may not be to scale.

Specifications and features are subject to change without notice and are ± .25". All final measurements should be taken from tub on site.

Access 18"x 18" or larger is required for each pump. Consult your contractor for installation requirements.