Zen ZECP6642SD

TECHNICAL SPECIFICATIONS

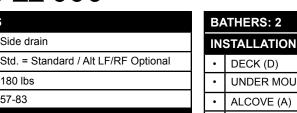
66" x 42" x 23"

PRODUCT NUMBER: ZECP6642SD ... D 0 A

Pump Location(s): Select 3

Inline Stainless Steel Heater

Side drain



COMBINATION PLATINUM SERIES



Jet & Control placement may vary	t	
)	0
_		

	Bath Weight (empty)	180 lbs
	Gallons to Operate	57-83
ELECTRICAL SPECIFICATIONS Motor/Pump (3) 115v 20AMP GFCI Circuits		NS
		(3) 115v 20AMP GFCI Circuits

STANDARD FEATURES & ACCESSORIES for COMBINATION PLATINUM SERIES BATHS

(1) 115v 20AMP GFCI Circuit

Drain

42 Air & Water Massage Jets Back Massage System(s) (7 Jets) Neck Massage Pillow (2 Jets) (⊕⊕) Sole Soother Jet(s) Accumassage Back & Neck Jets ⊕ Ultra Flow Jets - 0-Classic Air Jets () EZ Clean Air Jets (optional) X

PUMPS

Two-3.25 Hydropower 3-speed Pumps (Side Drain Tubs) 1.25 Air Power Variable Speed, Pulse & Wave heated Air Pump Quiet Pad Anti-Vibration Mounted Pump

HEATERS

Stainless Steel Heater Warm Back Rest Tubing Zone

CONTROLS

Air Switch On/Off for Chromatherapy Lighting Air Switch On/Off with digital Temperature Readout Hydro Pumps Electronic Variable Speed Air Massage Control with Automatic Purge & Dry Cycle Control Air Pump 3 Speed Massage: High, Medium or Low

PURITY

HydroClean Water Purity System HydroCleanse

OPTIONAL FEATURES & ACCESSORIES (Please type in the box below)

42" O 17" 22.75" 20.75 square lip profile

Bath includes EZ Level Base INSTALLATION WILL NOT REQUIRE MORTAR BEDDING

STANDARD ACCESSORIES

Grab Bar(s) - 1 on Side Drain Baths

White, Biscuit, Bone, Brushed Nickel, Polished Chrome Chromatherapy Lighting

Deluxe Cable Drain - White, Biscuit, Bone, Brushed Nickel,

Oil Rubbed Bronze, Polished Chrome

Deluxe Cushion Pillow on 2 person baths

Neck Massage Pillow

DECK (D)

ALCOVE (A) FREESTANDING (F)

CLAWFOOT (L)

PEDESTAL (P)

UNDER MOUNT (U)

EZ Level Base

FDA Recipe Non-Toxic Food & Beverage Grade Plumbing (primarily) 30 Point Quality Assurance Factory Test

REQUIREMENTS

Pump Location(s): Select 3

Electrical: Four 115v 20AMP GFCI Circuits Cable Drain and Grab Bars: Select Color / Finish

Tub should not be supported by the lip in any way.

Level tub & screw or glue EZ Level adjustable legs to sub floor. **CUT OUT DIMENSIONS:**

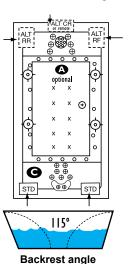
OVALS: A template will be provided

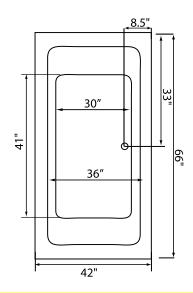
RECTANGLES: Subtract 1" to 1.5" from length & width for hole cut out size

LIMITED LIFETIME WARRANTY



- A X HTT® Leg Therapy Air Massage System includes 10 Air Jets on the floor. Optional on Combo Plat and Combo Gold Series
- **B** X 6 Jet HTT® Back Massage System: N/A on Combo Series-Standard on Plat series
- **★ Warm Back Tubing Zone**





Some standard & most alternate pump locations may stickout past perimeter of the bath 1"-3". NOTE: Graphics may not be to scale. Specifications and features are subject to change without notice and are ± .25". All final measurements should be taken from tub on site. Access 18"x 18" or larger is required for each pump. Consult your contractor for installation requirements.