# Zen ZECP7232SD

72" x 32" x 23"

PRODUCT NUMBER: ZECP7232SD ... 0 0 A

# **COMBINATION PLATINUM SERIES**

TECHNICAL SPECIFICATIONS	
Drain	Side drain
Pump Location(s): Select 3	Std. = Standard / Alt LF/RF Optional
Bath Weight (empty)	185 lbs
Gallons to Operate	67-85
ELECTRICAL SPECIFICATIONS	
Motor/Pump	(3) 115v 20AMP GFCI Circuits

BATHERS: 2	
INSTALLATION	
oxdot	DECK (D)
$\lceil \cdot \rceil$	UNDER MOUNT (U)
•	ALCOVE (A)
	FREESTANDING (F)
	CLAWFOOT (L)
	PEDESTAL (P)

Jet & Control placement may vary

### STANDARD FEATURES & ACCESSORIES for COMBINATION PLATINUM SERIES BATHS

(1) 115v 20AMP GFCI Circuit

38 Air & Water Massage Jets Back Massage System(s) (7 Jets) Neck Massage Pillow (2 Jets) (⊕⊕) Sole Soother Jet(s) Accumassage Back & Neck Jets ⊕ Ultra Flow Jets - 0-Classic Air Jets () EZ Clean Air Jets (optional) X

Inline Stainless Steel Heater

#### **PUMPS**

Two-3.25 Hydropower 3-speed Pumps (Side Drain Tubs) 1.25 Air Power Variable Speed, Pulse & Wave heated Air Pump Quiet Pad Anti-Vibration Mounted Pump

#### **HEATERS**

Stainless Steel Heater Warm Back Rest Tubing Zone

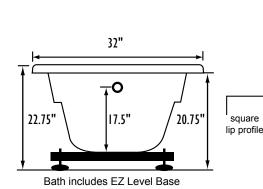
#### **CONTROLS**

Air Switch On/Off for Chromatherapy Lighting Air Switch On/Off with digital Temperature Readout Hydro Pumps Electronic Variable Speed Air Massage Control with Automatic Purge & Dry Cycle Control Air Pump 3 Speed Massage: High, Medium or Low

#### **PURITY**

HydroClean Water Purity System HydroCleanse

## **OPTIONAL FEATURES & ACCESSORIES** (Please type in the box below)



## STANDARD ACCESSORIES

Grab Bar(s) - 1 on Side Drain Baths

White, Biscuit, Bone, Brushed Nickel, Polished Chrome

Chromatherapy Lighting

Deluxe Cable Drain - White, Biscuit, Bone, Brushed Nickel,

Oil Rubbed Bronze, Polished Chrome

Deluxe Cushion Pillow on 2 person baths

Neck Massage Pillow

EZ Level Base

FDA Recipe Non-Toxic Food & Beverage Grade Plumbing (primarily) 30 Point Quality Assurance Factory Test

#### REQUIREMENTS

Pump Locations: Select 3

Electrical: Four 115v 20AMP GFCI Circuits Cable Drain and Grab Bars: Select Color / Finish Tub should not be supported by the lip in any way.

Level tub & screw or glue EZ Level adjustable legs to sub floor.

**CUT OUT DIMENSIONS:** 

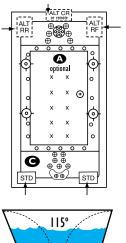
OVALS: A template will be provided

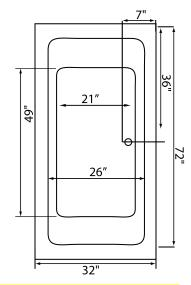
RECTANGLES: Subtract 1" to 1.5" from length & width for hole cut out size

LIMITED LIFETIME WARRANTY



- A X HTT® Leg Therapy Air Massage System includes 10 Air Jets on the floor. Optional on Combo Plat and Combo Gold Series
- B X 6 Jet HTT® Back Massage System: N/A on Combo Series-Standard on Plat series
- **★ Warm Back Tubing Zone**





INSTALLATION WILL NOT REQUIRE MORTAR BEDDING **Backrest angle** 

Some standard & most alternate pump locations may stickout past perimeter of the bath 1"-3". NOTE: Graphics may not be to scale. Specifications and features are subject to change without notice and are ± .25". All final measurements should be taken from tub on site.

Access 18"x 18" or larger is required for each pump. Consult your contractor for installation requirements.